

## DETAIL AND SUBMITTAL SHEET

## 5300-5500 Series - Globe Valves, Ball Valves and Caps

Project/Location:						Date	e:		
Architect/Engineer:		ngineer:							
	Con	tractor:							
<b>√</b>	1 Appropriate	Selection							
Globe Valves - Female x Male - Used as fire hose outlet connections.  Female NPT inlet x male hose thread outlet, cast brass									— A — →
	Model No.	Size	А	В	С	D			
	□ <b>521</b> 0	21/." v 21/."	51/."	107/"	7"	25/ "			

	212 X 212	0 / 0	1078	,	210	]
Optional Finish:	: -B Polished Brass -	C Rough (	Chrome PI	ated 🔲	-D Polish	ed Chrome Plated
Threads: NST	Γ Other					

Globe Valves - Female x Female - Used with hose rack assemblies and as drain outlets. Female NPT inlet and outlet, cast brass

Model No.	Size	Α	В	С	D
☐ 5315*	1/2" X 1/2"	21/8"	33/8"	17/8"	5/8"
☐ 5320*	1 <sup>1</sup> / <sub>2</sub> " x 1 <sup>1</sup> / <sub>2</sub> "	33/8"	53/4"	33/8"	11/4"
□ 5325	2 <sup>1</sup> / <sub>2</sub> " x 2 <sup>1</sup> / <sub>2</sub> "	5 <sup>1</sup> / <sub>8</sub> "	107/4"	7"	25/8"

Optional Finish: -B Polished Brass -C Rough Chrome Plated -D Polished Chrome Plated \*Variation: \_\_\_ -EXT Extended stems (up to 36"). Specify Length: \_

Ball Valves - Used where rapid "on/off" control of flow is required. Suitable for water, oil, gas or steam. Forged brass body, chrome plated ball, teflon seals, vinyl covered handle, UL listed and FM approved sizes 1/2" to 2". Female NPT inlet/outlet, positive closure in either flow direction.

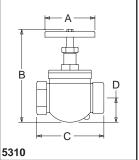
Model No.	Size	Port	A	В	С	Pressure (psi) WOG
□5405	1/2"	1/2"	21/8"	15/16"	31/8"	600
<b>□</b> 5410	3/4"	3/4"	27/16"	113/16"	313/16"	600
<b>□</b> 5415	1"	1"	3"	115/16"	313/16"	600
☐5120	11/4"	11/4"	35/16"	21/8"	313/16"	600
□5425	11/2"	11/2"	311/16"	211/16"	57/16"	600
<b>□</b> 5430	2"	2"	415/16"	215/16"	57/16"	400
<b>□</b> 5435	21/2"	21/2"	511/16"	4"	613/16"	400
<b>□</b> 5440	3"	3"	65/16"	45/16"	613/16"	400
<b>□</b> 5445	4"	4"	8"	55/16"	75/16"	400

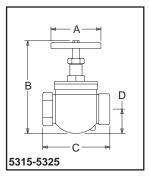
Caps with Chains - Used to protect hose thread outlets on valves and hydrants. Cast brass caps (pin lugs)\* or red plastic caps (rocker lugs).

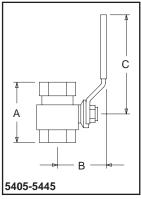
Size	3/4"	1"	11/2"	2"	<b>2</b> <sup>1</sup> / <sub>2</sub> "	3"	4"	3"
Brass* Model No.	□ 5505	□ 5510	□ 5515	□ 5520	□ 5525	□5530	□ 5535	□ 5540
Plastic Model No			□5515P		□5525P			

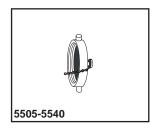
Optional Finish: ☐ -B Polished Brass ☐ -C Rough Chrome Plated ☐ -D Polished Chrome Plated

\* Optional: -RL: Add rocker lugs









Threads: NST Other