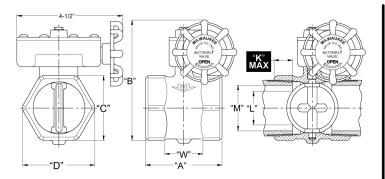
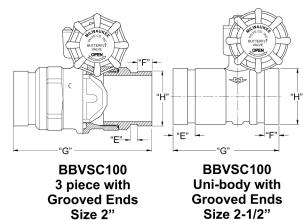
INDOOR/OUTDOOR butterball ® BUTTERFLY VALVES

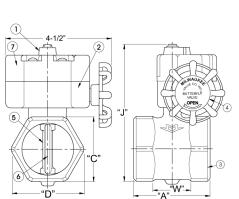
VALVES LESS SUPERVISORY TAMPER SWITCH ASSEMBLY




BB-SC100 (Threaded Ends) Sizes 1", 1-1/4", 1-1/2", 2",2-1/2"



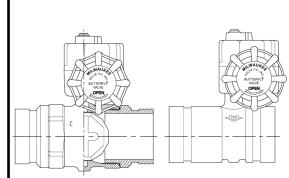
VALVES WITH SUPERVISORY TAMPER SWITCH ASSEMBLY



THREADED ENDS BB-SCS02



(Available on both switched and non-switched models.)



BBVSCS02 3 piece with Grooved Ends Size 2"

BBVSCS02 Uni-body with Grooved Ends Size 2-1/2"

ALL DIMENSIONS-INCHES

7122 21111211011011011101120								
Threaded						Grooved		
SIZE	1'	1-1/4"	1-1/2"	2"		SIZE	2"	2-1/2
Α	2-1/8	2-5/8	2-7/8	3-1/4		Α	-	4-1/8
В	3-15/16	4-9/32	4-1/2	5		В	5	5-13/3
С	1-9/16	1-15/16	2-3/16	2-3/4		С	2-3/4	3-3/16
D	1-23/32	2-7/64	2-3/8	3-1/16		D	3-1/16	3-1/2
J	4-15/16	5-1/8	5-19/32	6-1/8		Е	5/8	15/16
K	.66	.73	.73	.79		F	5/16	5/8
L	.83	.90	.99	1.41		G	6	4-1/2
M-40	1.05	1.38	1.61	2.07		Н	2-3/8	2-7/8
M-80	.96	1.28	1.50	1.94		J	6-1/8	6-1/4
N-40	2.25	2	2.5	2.25		K	.79	1.18
W	1-1/8	1-1/4	1-13/32	1-11/16		Ĺ	1.41	1.29
						M-40	2.07	2.47

M-80

N-40

1.94

2.25

2.32

10

1-3/4

M-40 ARE DIMENSIONS USING SCHEDULE 40 PIPE

M-80 ARE DIMENSIONS USING SCHEDULE 80 PIPE

N-40 IS FLOW RESISTANCE EXPRESSEDIN EQUIVALENT LENGTH OF SCHEDULE

W IS THE WRENCH MAKE-UP LENGTH

MATERIAL LIST

NO.	PART	MATERIAL	SPECIFICATION
1	Indicator	Sintered Iron	F0008P
2	Housing	Bronze	ASTM 584
3	Body	Bronze	ASTM 584
4	Handle	Brass	
5	Disc	Stainless Steel	Type 304
6	Disc Seal	EPDM Elastomer	
7	Switch Housing	Die Cast Aluminum	